



Project Update

May 2025







Prepared by: HCAP Developments Project Name: Bathers Collaroy Builder: Lords Group Architect: Gartner Trovato Architects CC Architect: Walsh Architects Construction Finance Partner: Commonwealth Bank of Australia Project Manager: Neoscape Interior Design: Coco Republic Branding and Design: Made Agency Project Address: 4 Collaroy Street, Collaroy NSW 2097 Target Completion: Mid 2025

Progress on the Bathers has been impacted this month by unseasonably heavy and unexpected rainfall. The persistent wet weather has caused delays to several key construction activities, particularly external works and site access, which have slowed the overall pace of the project. Despite these challenges, the team has continued to make steady progress wherever possible, focusing on internal works and preparatory tasks that can be completed under cover.

Landscaping works have now commenced on site, marking a significant milestone as the project nears completion. HCAP's landscape consultant, Conrad Grayson of Sym Studio, is working closely with the team at Lords to ensure the design vision is delivered with precision. Conrad has taken a handson approach, coordinating and approving plant selection and requiring Lords to install the specific tree species outlined in his original plans. This collaborative effort is ensuring that the final landscape will reflect the quality and intent envisioned from the outset. Bathers is coming to life.





Construction Progress by Zone

Basement Levels

- Mechanical ventilation installation progressing
- Private storage cages and garage door instillation completed
- Line marking and signage progressing

Ground Floor

- Building services (electrical, plumbing, fire) progressing
- Lobby finishes progressing (tiling, stone and timber battens)
- Painting progressing.
- Resident private amenity installation progressing.
- Sandstone walls progressing
- Waterproofing and tiling on ground floor progressing.
- Security gates installed.
- Security system installation progressing.
- Signage progressing.
- Fire system testing commenced

Levels 1–3

- Services installations ongoing
- Apartment painting, joinery, stone, and flooring progressing
- Lobby framing and tiling underway
- Landscaping progressing on Level 1.
- Landscaping complete on levels 2 and 3.

Roof Level

• Final capping works progressing

Façade

- Weatherboard cladding and painting touch ups.
- Window shrouds and bi-fold doors installed
- Ongoing scaffolding removal reveals final design






Security gates being installed








Waterproofing commensed on the retail terraces – tiling to come








Basement line marking underway – an industrial clean to follow







Privacy screening has arrived










The Team chilling in the hot and cold outdoor shower - sandstone installation next






Landscaping on level 3 completed








Prototype Apartment Photos































DISCLAIMER: If you are not the intended recipient of this document you are prohibited from using, disclosing, copying or distributing the information in or attachments to this document in any way. The information contained in this document is for informational and discussion purposes only. Under no circumstances will any entity or person be liable for any loss, including but not limited to direct, indirect, incidental, special or consequential damages caused by using or relying on this information. It is an update that is subject change without notice. You are referred to the Contract of Sale.